



Introduction .

The LC-103 is an easy-to-use lighting control module that requires no specialist skills to install and operate, and no software is needed in order to control the DO channels.

The LC-103 provides 1 channel for digital input (photo couple isolation) and 3 channels for relay output. All output channels are form A type relays, while the input channel is a sink-type using a wire connection. The input channel can directly control a 3-channel relay ON and OFF sequence without requiring a remote host controller. 4 kV ESD protection and 5000 Vrms intramodule isolation are also provided.

When required, communication with the LC-103 is programmable based on the Modbus RTU protocol, and an added benefit is that node address can be set for Modbus RTU communication via rotary switch.

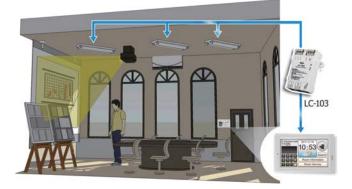
System Specifications

Communication					
Communication					
Interface	RS-485				
Format	N, 8, 1				
Baud Rate	9600 bps				
Protocol	Modbus RTU /DCON				
Node Addresses	1~31				
Connector	RJ-11				
LED Indicator/Display					
Power	1 LED as Power Indicator				
EMS Protection					
ESD (IEC 61000-4-2)	±2 kV Contact for each Terminal				
ESD (IEC 01000-4-2)	±4 kV Air for Random Point				
EFT (IEC 61000-4-4)	±2 kV for Power				
Power Requirements					
Input Voltage Range	10 ~ 30 VDC				
Consumption	0.5 W Max.				
Connector	RJ-11				
Mechanical					
Dimensions (W x L x H)	52 mm x 98 mm x 27 mm				
Installation	Screw Mounting				
Environment					
Operating Temperature	-25 ~ +75°C				
Storage Temperature	-30 ~ +75°C				
Humidity	10 ~ 95% RH, Non-condensing				

Features

Cost-effective for lighting control		
Power Relay Outputs		
Isolated AC Digital Input		
Tiny form-factor with easy screw mounting		
Made from fire retardant materials (UL94-V0 Level)		
Low power consumption		
Support Modbus and DCON protocol		
Dual RJ-11 connector for fast and easy cabling		
CEFC Z		

Applications .



I/O Specifications _____

Digital Input				
Input Channels	1			
Туре	90 ~ 240 VAC			
On Voltage Level	85 VAC			
Off Voltage Level	60 VAC			
Input Impedance	68 ΚΩ, 1 W			
Isolation	5000 Vrms			
Function	Local and Remote Direct Control Relay ON/ OFF and Remote Status Monitoring			
Relay Output				
Output Channels	3			
Туре	Power Relay, Form A (SPST N.O.)			
Operating Voltage	250 VAC or 30 VDC			
Max. Load Current	5 A			
Operate Time	10 ms Max.			
Release Time	5 ms Max.			
Electrical Life (Resistive load)	100,000 ops			
Mechanical Life	20,000,000 ops at no load (300 ops/minute)			
Safety Approval	UL/CUL, TÜV			
Power-on Value	-			
Safe Value	-			

Power and communication _____



RS-485 and Power Input Daisy Chain using an RJ-11 Connector

🗾 Pin Assignments 🗉

Block Diagram

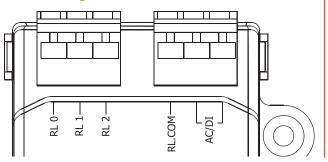
RL 1 —

RL 2 —

RL 3 —

RL.COM -

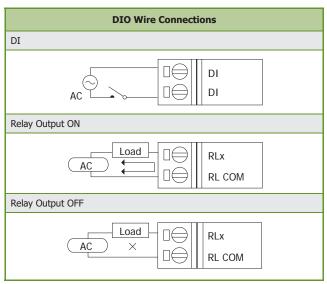
Switch ——



Function Diagram _____

RJ-11 Connector	Pin	Descriptions		
1 2 3 4 5 6	1	+VS	Power Input Voltage (+10 $V_{\text{DC}} \sim$ 30 $V_{\text{DC}})$	
	2	+VS	Power Input Voltage (+10 VDC ~ 30 VDC)	
	3	DATA+	RS-485 Serial Communication Interfac	
	4	DATA -	KS-465 Senar Communication Interface	
	5	GND	Ground	
	6	GND	Ground	

Vire Connections



AC In

_____0

Ordering Information _____

LC-103	1-channel AC Digital Input and 1-channel Relay Output Lighting Control Module (screw mount) (RoHS)		
LC-101/DIN CR	1-channel AC Digital Input and 1-channel Relay Output Lighting Control Module (DIN Rail mount) (RoHS)		
LC-103 CR	1-channel AC Digital Input and 3-channel Relay Output Lighting Control Module (RoHS)		
LC-103 CR/DIN CR	1-channel AC Digital Input and 3-channel Relay Output Lighting Control Module (DIN Rail mount) (RoHS)		

(AC)

Accessories _____

tM-7520U CR	RS-232 to RS-485 converter (RoHS)	LC-485 CR	4-channel RS-485 Hub (RoHS)
tM-7561 CR	USB to RS-485 converter (RoHS)	TPD-280 CR	2.8" Touch HMI device with RS-485 (RoHS)